

Supported by Centre for Research on Start-Ups and Risk Financing, IIT Madras

The Digital Platform for the Indian Start-up Ecosystem

Step by Step Guide to Access YNOS Platform





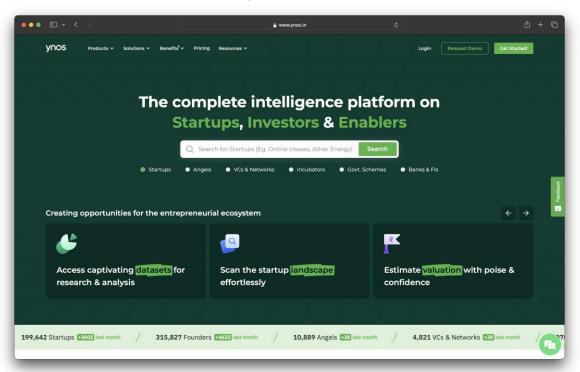
Access Type

IIT Delhi has been provided:

- **IP-based access:** With IP based access, users wouldn't need to create an account to access the YNOS database. Head to ynos.in and start exploring!
- **Domain-based access:** Some products on YNOS can be customized to your inputs, and requires account creation using the email with whitelisted domain (iitd.ac.in). To obtain domain-level access, head to next slide and follow the steps for registration.

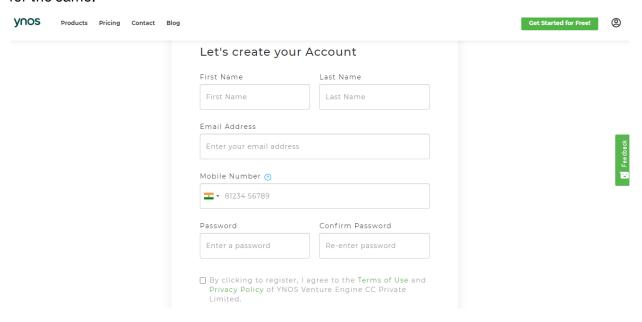


Land on the YNOS platform Home Page and press the **Get Started!** button available on the top right corner.



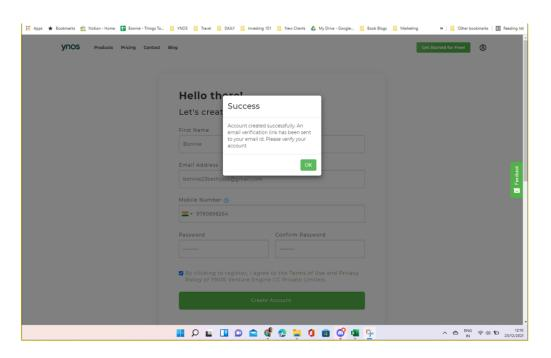


Create your account using your IITDelhi Email ID (@iitd.ac.in) to which YNOS access has been provided and set a password for the same.



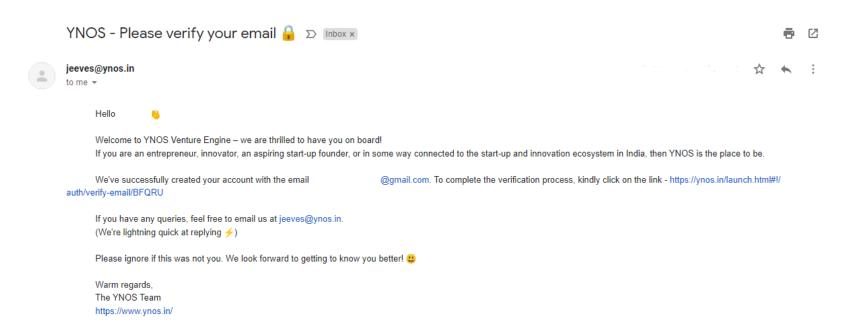


Your account has now been created successfully and an email verification link is sent your email ID.





Check your mailbox for an email from <u>jeeves@ynos.in</u>. Verify your account by clicking on the verification link.





You will then be redirected to the login page. Log in using your email ID and password.

ynos	Products	Pricing Conf	Contact	Blog	Get Started for Free!	(2)
				Welcome Back! Let's login to your Account Email Address		
				Password Enter your password Forgot Password?		
				Login		
				Or login with Sign in with LinkedIn Don't have an account? Create Account		

Congratulations! You have now logged in to the YNOS platform with full accessibility.

Happy exploring!



Customer Contact:

Prameela Shrinivas

Email: prameela.shrinivas@ynos.in Mobile: +91 7358431831
Office: IIT Madras Research Park, Kanagam Road, Taramani,
Chennai 600113