

# CMIE Database\_Prowess on Web

### User Guide to start with Prowess on Web Database

### **Prowess On Web**

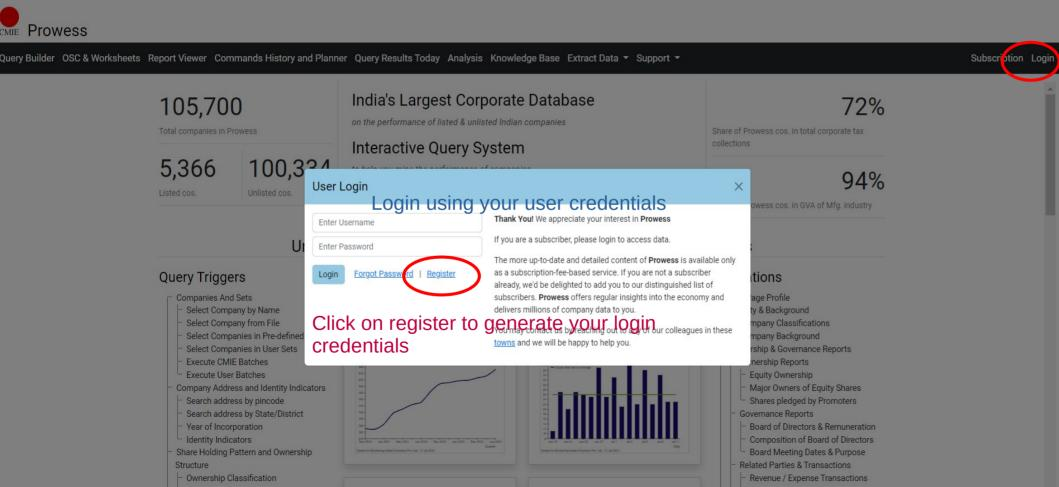
- Prowess on Web is India's Largest Corporate Database on the performance of 105,650 Companies.
- Prowess includes 5,343 listed & 100,307 unlisted Indian companies.

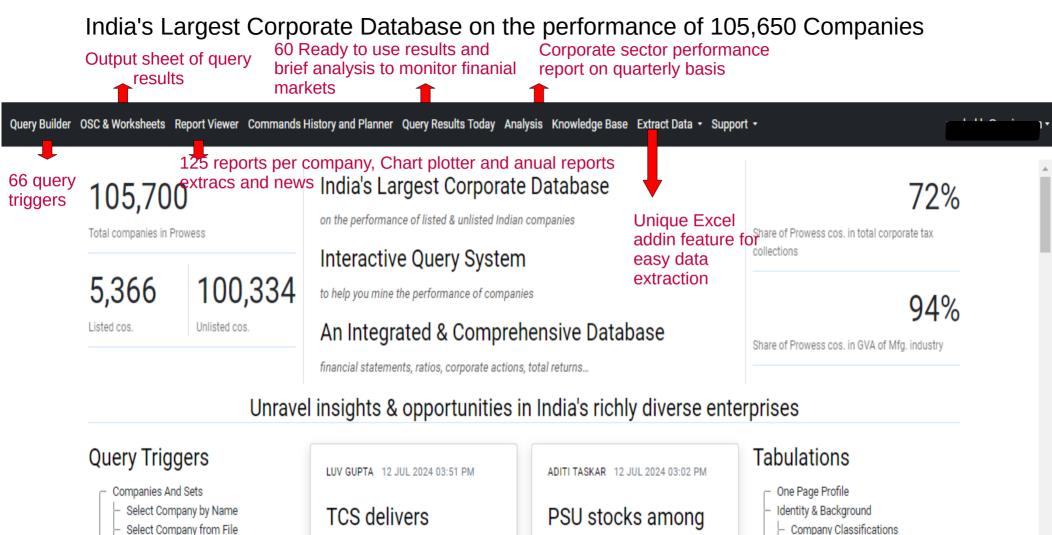
"Prowess is Integrated & Comprehensive Database of financial statements, ratios, corporate actions, total returns, credit ratings, product details, corporate governance, CSR, M&A and many more data."

### Website of Prowess- https://prowess.cmie.com/

O C prowess.cmie.com

ৎ ★ 🖸 । 🖪 :





top gainers

Company Background

impressive topline

Select Companies in Pre-defined sets

output output the transmission

# Query Results Today : Every day, Prowess crunches its database to identify new results that tell us a story

Query Results Today

Movements on the bourses on 02 Sep 2024	Nifty 50	Nifty 500	NSE F&O
Top gainers today	27	213	81
Top losers of today	23	286	101
Top losers of last 7 days	18	241	69
Stocks with +ve run in last 15 days	11		
Stocks with -ve run in last 15 days		61	12
Stocks with +ve run in last 30 days			
Stocks with -ve run in last 30 days			
Stocks that hit 52-week high today	12	51	30
Stocks that hit 52-week low today			
Stocks that hit 3-year high today	9	42	23
Stocks that hit 3-year low today			
Stocks that hit 5-year high today	9	42	23
Stocks that hit 5-year low today			
Stocks within 10% of their 52 week high price	34	179	98
Stocks within 10% of their 52 week low price	1	14	4

#### 02 SEP 2024 07:38 PM

#### 11 Nifty 50 stocks registered a positive run in last 15 days

by Dhruvank Dave

11 stocks of Nifty 50 registered a positive run as on September 2, 2024. A positive run implies positive returns in the latest 3 or more consecutive trading sessions within the last 15 calendar days.

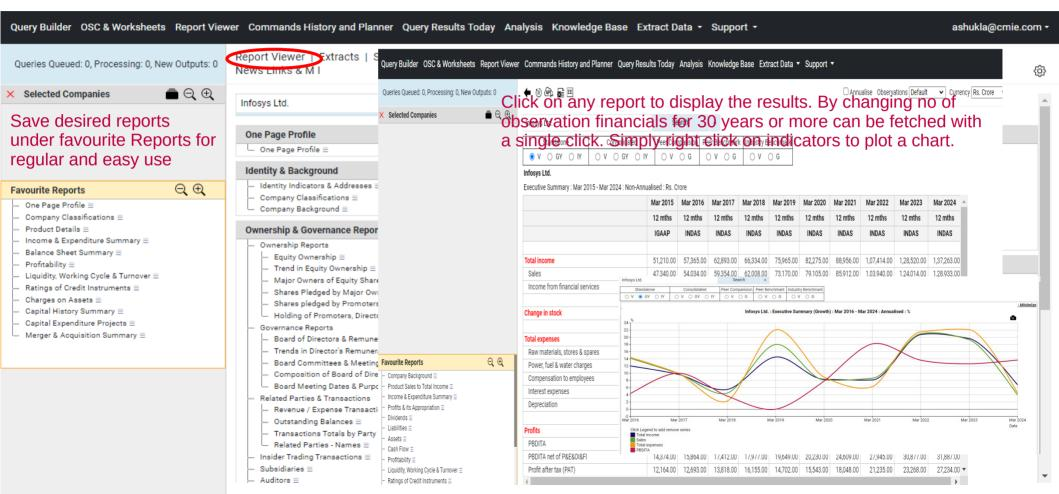
Out of the 11 stocks, Bajaj Auto recorded the longest winning streak of 10 days. It also delivered the highest returns of 13.87 per cent over the 10 trading sessions, closing at Rs. 11,126.10 on Monday.

All the 11 companies outperformed the Nifty 50 benchmark index during their respective run periods.

#### Export as Excel(CSV)

11 companies with a positive run on September 2, 2024								
Company Name	Positive run (Days)	Returns over positive run (%)	Excess returns during the run (%)	Closing price (Rs.)				
Bajaj Auto Ltd.	10	13.87	11.00	11,126.10				
Bajaj Finance Ltd.	6	10.45	8.62	7,440.05				
H C L Technologies Ltd.	4	5.55	4.51	1,806.65				
Indusind Bank Ltd.	4	4.76	3.72	1,449.05				
Bajaj Finserv Ltd.	3	7.41	6.51	1,840.55				
Hero Motocorp Ltd.	3	5.02	4.12	5,578.20				
Britannia Industries Ltd.	3	3.84	2.93	5,922.15				
Bharat Petroleum Corpn. Ltd.	3	2.96	2.05	358.45				
Titan Company Ltd.	3	1.70	0.80	3,587.55				
Adani Ports & Special Economic	3	1.60	0.70	1,494.50				
Zone Ltd.	3	1.68	0.78	1,494.50				
State Bank Of India	3	1.58	0.67	822.15				

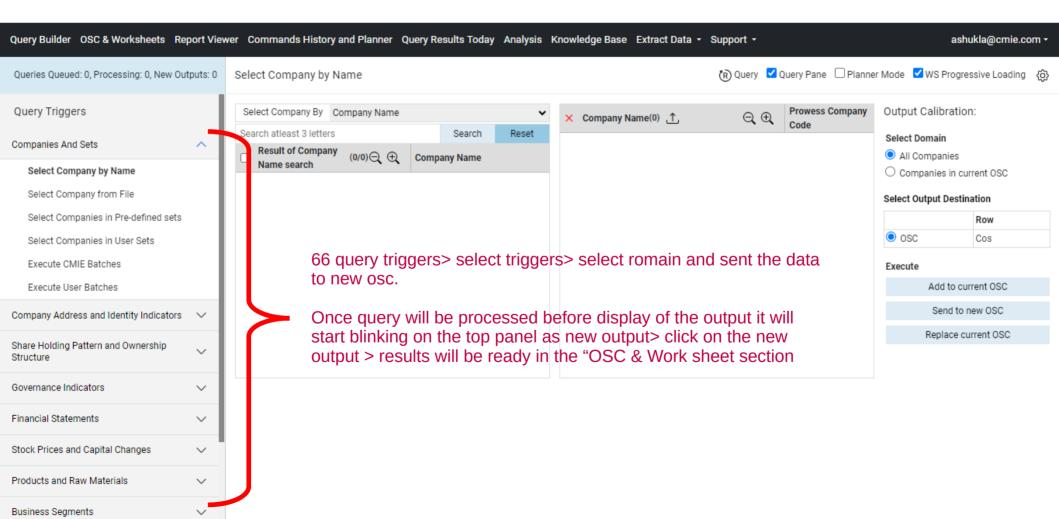
#### Report Viewer: an easy-to-use section covers 125 reports per company



## Report Viewer: also covers Media news, stock announcements, stock notices, annual reports an annual reports extracts, credit risk rating rationales, and pdf of interim results.

Query Builder OSC & Worksheets Report View	wer Commands History and Planner Query Resul	ts Today Analysis Knowledge Ba	se Extract Data - Support -		ashukla@cmie.co	om <del>-</del>
Queries Queued: 0, Processing: 0, New Outputs: 0	Report Viewe L Extracts D tock Announcer News Links & M I		Observations Annualise Default	Currency Rs. Crore	Exchange BSE 🗸	¢
× Selected Companies	Infosys Ltd Query Builder OSC & Worksheets Report Viewer One Page Queries Queued: 0, Processing: 0, New Outputs: 0 One Page Queries Queued: 0, Processing: 0, New Outputs: 0 One Page Queries Queued: 0, Processing: 0, New Outputs: 0 One Page Queries Queued: 0, Processing: 0, New Outputs: 0 Cone Page Cone Page Click in extracts to get annual reports and their extracts in pdf.		Its Today Analysis Knowledge Base Extract Dat	[]	© Mar 2021 © Mar 2017 © Mar 2013 © Mar 2009	
	- Equ - Trei - Maj - Sha - Sha - Hol - Governi - Boa	<ul> <li>Mar 2008</li> <li>Mar 2004</li> <li>Mar 2000</li> <li>Mar 1996</li> </ul> Images of Directors report of Infosys Ltd. Mar 2024 Mar 2020	<ul> <li>Mar 2007</li> <li>Mar 2003</li> <li>Mar 1999</li> <li>Mar 1995</li> </ul>	법 Mar 2006 D Mar 2002 D Mar 1998 D Mar 1994 D Mar 2022 D Mar 2022 D Mar 2018	1월 Mar 2005 1월 Mar 2001 1월 Mar 1997 1월 Mar 1993 1월 Mar 2021 1월 Mar 2017	
	Boa         Cor         Boa         Company Background Ξ         Product Sales to Total Income Ξ         Rev         Income & Expenditure Summary Ξ         Out         Profits & Its Appropriation Ξ         Trai         Dividends Ξ         Assets Ξ         Subsidi         Profitability Ξ         Auditor         Liquidty, Working Cycle & Turnover Ξ         Ratings of Credit Instruments Ξ         Subsidial	☑ Mar 2016         ☑ Mar 2011         ☑ Mar 2007         ☑ Mar 2003         ☑ Mar 1999         ☑ Mar 1995    Images of Auditor's report of Infosys Ltd.          ☑ Mar 2024	<ul> <li>Mar 2015</li> <li>Mar 2010</li> <li>Mar 2006</li> <li>Mar 2002</li> <li>Mar 1998</li> <li>Mar 1994</li> </ul>	집 Mar 2014 집 Mar 2009 집 Mar 2005 집 Mar 2001 집 Mar 1997 집 Mar 1993	1 Mar 2012 1 Mar 2008 1 Mar 2004 1 Mar 2000 1 Mar 1996	

### Query Builder which helps users to mine the performance of the companies.

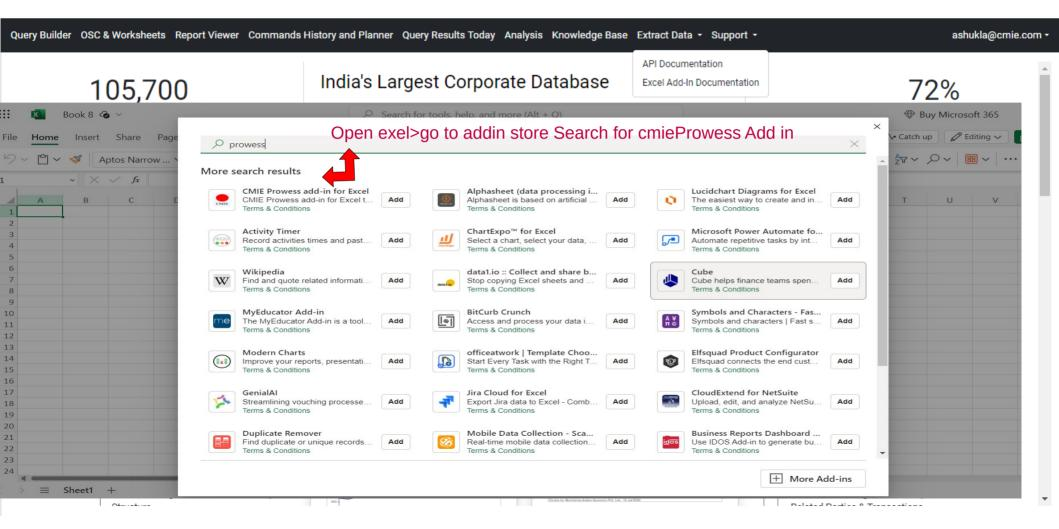


### Output Sheet(OSC) & Worksheets is a space where Prowess shows user-defined outputs

Query Builder OSC & Worksheets Report Viewer Commands History and Planner Query Results Today Analysis Knowledge Base Extract Data - Support - ashukla@cmie.com -									
Queries Queued: 0, Processing: 0, New Outputs: 0 OSC Sheets OSC displays output of query generated by a user									
	Set as cu	urrent sheet   Rename sheet   Save as user set   Multi row	w sort   Export as excel csv						
Financial Statements		CMIE Expr CMIE Expr		CMIE Expr	CMIE E) *				
Annual Financials Full Set									
Annual Financials Full Set - Advanced			Annual Finance Standalone	Annual Finance Standalone	Annual Finance Standalone	Annual			
Annual Financials Standardised			Rs. Crore	Rs. Crore	Rs. Crore	Rs. Croi			
Annual Financials Standardised - Advanced			Mar 2022	Mar 2022	Mar 2022	Mar 20:			
Annual Financials Ind AS		Company Name (27)	Total income	Profit after tax (PAT)	Total expenses	Total in			
Annual Financials ind AS	4	Flat Inula Automobiles Evit, Ltu.	10040.00			_			
Annual Financials Ind AS - Advanced	5	Ford India Pvt. Ltd.	13620.89	-4229.07	18678.70				
Interim Financials	6	Honda Cars India Ltd.	12604.63	230.25	12529.73				
	7	Hulikkal Electro (India) Pvt. Ltd.	6.18	0.07	6.11				
Interim Financials - Advanced	8	Hyundai Motor India Ltd.	49962.46	2861.77	47162.82				
Combined Financials - Annual Finance	9	International Cars & Motors Ltd.	417.93	19.14	399.85				
Combined Financials - Annual Finance Ind	10	Kia India Pvt. Ltd.	25403.95	825.43	24880.70				
AS	11	Kinetic Green Energy & Power Solutions Ltd.	202.45	0.69	201.82				
Orachingd Financiala Interim Finance	12	M G Motor India Pvt. Ltd.	5329.26	-766.24	6173.47				
Combined Financials - Interim Finance	13	Maestro Motors Ltd.							
Industry-wise Exposure of Banks	14	Mahindra Electric Mobility Ltd. [Merged]	447.58	-70.52	519.78				
RBI Approval of ECB	15	Mahindra Vehicle Mfrs. Ltd. [Merged]							
Credit Ratings	16	Maruti Suzuki India Ltd.	93348.10	3766.30	89673.70				
-	17	Mercedes-Benz India Pvt. Ltd.	6342.50	441.40	6347.90				
Schedule of Investments	10	Maroury Fy Took 14d	1.00	0.00	0.00	×			

~ /

# Easy to integrate with your internal system as Prowess Web allows Excel Plugin and API calls to tabulations as well.



### Easy to integrate with your internal system as Prowess Web allows Excel Plugin

× X √ fi			A1 $\checkmark$ $\times$ $\checkmark$ $f_x$ ACCLtd.													
A B C D E F G H I J K L M N	O P Q	R Prowess X	A	В	С	D	E	F	G	Н	I	J	K	Prowess		
			1 ACCLtd.	_										-		
			2 Executive Summary : Dec 2014 - Mar 2024 : Non-Annualised : Rs. Cror		D 45							04 N 00				
			3									-21 Mar-23				
		CMIE Prowess	4			12 mths INDAS						15 mths		CMIE Prowess	S	L
		A	5	IGAAP	IGAAP	INDAS	INDAG	INDAS 0	INUA5	0	INDAS	INDAS	INDAS 0	Walso	me rsranjan@cmie.con	
		Prowess offers its subscribers the facility to	7 Total income	13 685 69	13 360 06	12 651 73	3 1/ 331 8/	1 15 440 4	15 967 9	0 6 13 996 6	16 366	.98 25.323.64	22 9/2 72	vveicor	ine isranjan@cinie.con	'
		download Report tabulations directly into Excel	8 Sales									.02 24.974.14		Description Value		
		using this Excel Add-in.	9 Income from financial services	179.13									293.28		LCCIN	1
		The task pane of the add-in offers an intuitive	10	0 0	0	(	0 (	0	0	0	)	0 0	0	o'curen	A C C Ltd.	
		UI to specify report parameters.	11 Change in stock	11.28	-0.05	-16.99	9 14.9	9 124.9	-100.8	1 -142.4	1 174.	.25 193.19	-33.87	Company	Search	
			12	0 0	0	(	0 (	0	0	0	)	0 0	0	Report Type	Executive Summary	_
		The data is rendered, starting from the selected	13 Total expenses	12,528.68	12,615.27	11,987.69	9 13,431.29	9 14,058.8	3 14,508.1	4 12,439.2	8 14,720.	.96 24,646.92	20,784.61	Перогетуре	Exocutive outliniary	_
		cell. This helps users to logically place multiple	14 Raw materials, stores & spares	2,132.64	2,108.45	1,942.79	9 2,307.53	3 2,686.2	2,581.6	0 1,896.8	4 2,373.	.09 3,713.59	3,463.31	Report Shade	Standalone V	_
		reports in a single sheet.	15 Power, fuel & water charges	2,441.82	2,394.05	2,157.10	0 2,714.45	5 2,998.1	3,131.3	4 2,572.9	4 3,362.	.02 5,740.31	3,995.45		0	
		16.11.12	16 Compensation to employees	745.33	767.07	763.05	5 827.17	7 890.3	871.8	8 860.9	4 842.	.97 1,136.15	742.47	Annualise	0	
		User Login	17 Interest expenses	82.76	67.32	74.18	8 94.08	8 79.8	89 78.3	43.2	8 45.	.68 65.65	144.91	Exchange	BSE	_
			18 Depreciation	557.7	653.28	605.33	3 640.12	2 599.6	602.9	635.	3 597.3	.35 835.64	876.44	exchange	002	
		Enter username	19	0 0	0	(	0 (	0	0	0	)	0 0	0	Currency	Rs. Crore	
			20 Profits	0	0	(	0 (	0	0	0	)	0 0	0			_
		Enter password	21 PBDITA	Lingered	1,657.74	2,000100	e Ljeeeret	e Floodit	.9 2,739.6	e Ljoono				Observations	Default	
			22 PBDITA net of P&E&OI&FI		-	-						.81 1,822.11			Submit	
			23 Profit after tax (PAT)	1,168.29								.27 869.91				
		A Product by Centre for Monitoring Indian Economy	24 PAT net of P&E	744.07	749.84	645.72	2 892.67	7 980.4	7 1,225.5	0 1,585.6	2 1,881.	.64 856.62	1,650.64	A Product by <u>Cer</u>	<u>entre for Monitoring India</u>	an Ec

Add excel add in> login> search for company for which data is required> select report type> select currency> select no of observation and submit> data will be fetched directly into an active excel sheet

Prowess users may seek clarifications on the coverage and the contents. Users can enter their requests in the structured user-interface provided and team will revert at the earliest

Query Builder OSC & Worksheets Report	rt Viewer Commands I	listory and Planner Query Results Today Analysis Knowledge Base Extract Data	- Suppor	t -	ashukla@cmie.com <del>-</del>
105,700 Total companies in Prowes	55			on / Updation :larifications rt	P 72%
•	100,334 Unlisted cos.			ack ncements	94%
		An Integrated & Comprehensive Database financial statements, ratios, corporate actions, total returns		Share of Pro	wess cos. in GVA of Mfg. industry

Unravel insights & opportunities in India's richly diverse enterprises

### **Query Triggers**

Companies And Sets

Select Company by Name

Select Company from File

Select Companies in Pre-defined sets

Select Companies in User Sets

Execute CMIE Batches

Execute User Batches

Company Address and Identity Indicators

Search address by pincode

Search address by State/District


Year of Incorporation

Identity Indicators


- Share Holding Pattern and Ownership

LUV GUPTA 12 JUL 2024 03:51 PM

TCS delivers impressive topline growth







#### Tabulations

- One Page Profile
- Identity & Background
  - Company Classifications
  - Company Background
- Ownership & Governance Reports
- Ownership Reports
- Equity Ownership
- Major Owners of Equity Shares
- Shares pledged by Promoters
- Governance Reports
- Board of Directors & Remuneration
- Composition of Board of Directors
- Board Meeting Dates & Purpose

Deleted Destine & Treasestings



## Thank you